

Spark Good Onboarding and Deep Dive on Local Grants

Revised March 2024



Walmart's Culture of Impact

We save people money and help them live a better life

- Our folks have always been supportive and willing to lend a helping hand to those who are in need."
 - Sam Walton



Hurricane Katrina inspired us to use our strengths to help others Walmart * Hurricane Katrina inspired us to use our strengths to help others



Our Philanthropy Focus on the Following

Today, we will discuss Spark Good programs that provide local community support. Learn more about other focus areas at www.walmart.org.

Diversity, Equity & Inclusion



Creating Opportunity

Economic Opportunity in Retail



People in Supply Chains

Strengthening Community Local Community Support Healthier Food for All Disaster Relief/Preparedness Inclusive Communities





Spark Good Programs Strive to Spark Collective Action and Have a Big Impact in Support of Local Communities

Organization Engagement

The Walmart.com Spark Good Account provides a full suite of charitable resources together in one place.



Customer Engagement

Connect customers with opportunities to support local causes



Facility Engagement

Raise awareness & provide charitable donations to local organizations



Local Community Grants



Request Event Space

Associate Engagement

Empower associates to support causes that are meaningful to them



Associate Giving

Volunteerism



Partnership with Deed

Walmart Spark Good is excited to announce a new collaboration with Deed!

1

Organization and User Verification Provider

Deed will verify organizations participating in Walmart Spark Good programs.



Associate Giving Programs Platform

Walmart associate giving and volunteerism will run through Deed.

Important: As of Feb 1, Walmart <u>no longer</u> leverages FrontDoor for organization verification and for associate giving platform. Spark Good Local Grants opened March 1st and can be accessed from your Spark Good account on Walmart.com/nonprofits.



What's New & Different with Spark Good Programs?

Spark Good Account

- ✓ What's new? All local organizations can now start at Walmart.com/nonprofits.
- ✓ All programs below are accessible through the Spark Good account, depending on eligibility.
- ✓ Organizations will need to be verified through Deed to access Spark Good programs. Deed requires PayPal to authenticate the organization and its users.











Program guidelines stay the same.

What's New?

 Required to add electronic ACH information before signing up to participate

Network for Good (NFG) is still the payment provider.

What's New?

- New experience on Deed. No longer on FrontDoor.
- Ability to create volunteer events.
- Requires electronic ACH information for disbursement.

PayPal Giving Fund is the payment provider (NFG for NCES schools).

What's New?

- New application experience. No longer on FrontDoor.
- Requires electronic ACH information for disbursement

What's New?

- Only verified organizations in Deed can access from Spark Good account.
- Other local groups have to undergo manual review.

provider (NFG payment provider.



How to Get Started with Spark Good

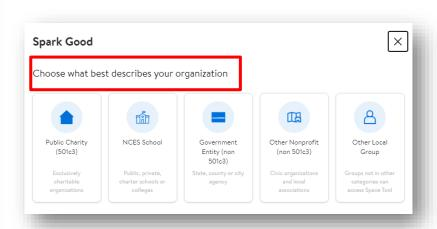
Step 1



Create your **Spark Good account** by starting at Walmart.com/nonprofits

Click "Access Spark Good"

Step 2



Select your entity type.

- Public Charity (501c3) e.g. Girls Scouts
- NCES School You will have a NCES School ID.
- Government Entity e.g. Sheriff Dept, Fire Dept
- Other Nonprofits 501c6, 50c9 organizations
- Other Local Group You are not on the IRS Business List. e.g. Little Leagues

Step 3

	> <	
	Sign in or create your account	
Not sure if yo	u have an account? Enter your phone number or email check for you.	and we'll
Phone number or	email	
		•••1
	Continue	
Securing your pe See our <u>privacy r</u>	ersonal information is our priority.	

Sign in or create your Walmart.com account.

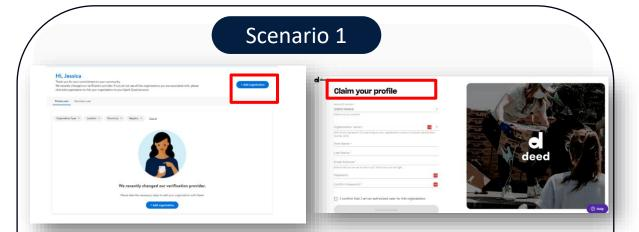
*Make sure you log in using your organizational email address.



Spark Good Account

Step 4

Your Spark Good account is created. Now you can add organizations to your account and complete the verification process.

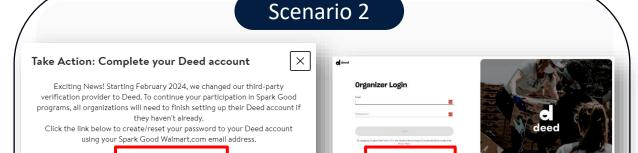


1. Click "Add Organization"

It will take you to Deed to claim your organization.

2. Claim your profile.

The person claiming your organization's account should have access to your PayPal Business Account/PayPal Charity Fund credentials.



1. Click "Complete your Deed account"

If you have completed your Deed onboarding, please X out of the pop up and click on your organization name to continue.

2. Click "Forget Password"

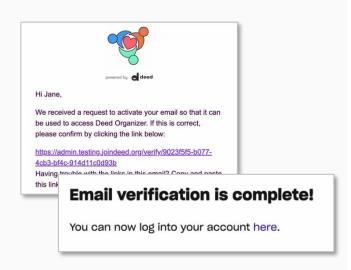
We have pre-created a Deed account for you. Please reset your password to access your Deed account to complete the onboarding flow.





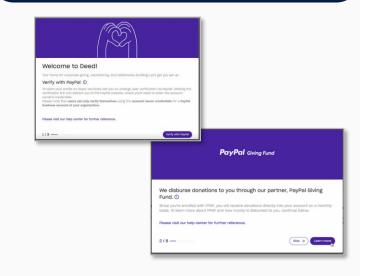
Primary contact: complete Deed Onboarding

Email verification



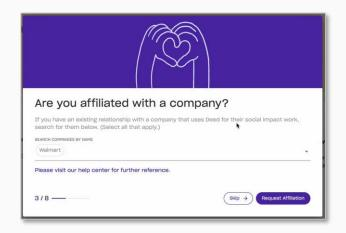
All users will need to complete email verification using a link that is emailed directly to the user that was added

User & Organization verification



- 501c3 PayPal Giving Fund account
- NCES schools PayPal Business and NFG account
- Government entity and other nonprofits – PayPal Business account

Affiliation to Walmart



Being **affiliated with Walmart** syncs your Deed and Spark Good profiles.

If Walmart is prepopulated, you can skip.

If it's blank, make sure to add Walmart and click request affiliation

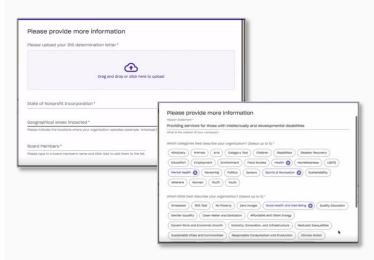


∠ Jane Doe
 ✓
 ✓
 ✓
 ✓
 ✓
 ✓
 ✓
 ✓
 ✓
 ✓
 ✓
 ✓
 ✓
 ✓
 ✓
 ✓
 ✓
 ✓
 ✓
 ✓
 ✓
 ✓
 ✓
 ✓
 ✓
 ✓
 ✓
 ✓
 ✓
 ✓
 ✓
 ✓
 ✓
 ✓
 ✓
 ✓
 ✓
 ✓
 ✓
 ✓
 ✓
 ✓
 ✓
 ✓
 ✓
 ✓
 ✓
 ✓
 ✓
 ✓
 ✓
 ✓
 ✓
 ✓
 ✓
 ✓
 ✓
 ✓
 ✓
 ✓
 ✓
 ✓
 ✓
 ✓
 ✓
 ✓
 ✓
 ✓
 ✓
 ✓
 ✓
 ✓
 ✓
 ✓
 ✓
 ✓
 ✓
 ✓
 ✓
 ✓
 ✓
 ✓
 ✓
 ✓
 ✓
 ✓
 ✓
 ✓
 ✓
 ✓
 ✓
 ✓
 ✓
 ✓
 ✓
 ✓
 ✓
 ✓
 ✓
 ✓
 ✓
 ✓
 ✓
 ✓
 ✓
 ✓
 ✓
 ✓
 ✓
 ✓
 ✓
 ✓
 ✓
 ✓
 ✓
 ✓
 ✓
 ✓
 ✓
 ✓
 ✓
 ✓
 ✓
 ✓
 ✓
 ✓
 ✓
 ✓
 ✓
 ✓
 ✓
 ✓
 ✓
 ✓
 ✓
 ✓
 ✓
 ✓
 ✓
 ✓
 ✓
 ✓
 ✓
 ✓
 ✓
 ✓
 ✓
 ✓
 ✓
 ✓
 ✓
 ✓
 ✓
 ✓
 ✓
 ✓
 ✓
 ✓
 ✓
 ✓
 ✓
 ✓
 ✓
 ✓
 ✓
 ✓
 ✓
 ✓
 ✓
 ✓
 ✓
 ✓
 ✓
 ✓
 ✓
 ✓
 ✓
 ✓
 ✓
 ✓
 ✓
 ✓
 ✓
 ✓
 ✓
 ✓
 ✓
 ✓
 ✓
 ✓
 ✓
 ✓
 ✓
 ✓
 ✓
 ✓
 ✓
 ✓
 ✓
 ✓
 ✓
 ✓
 ✓
 ✓
 ✓
 ✓
 ✓
 ✓
 ✓
 ✓
 ✓
 ✓
 ✓
 ✓
 ✓
 ✓
 ✓
 ✓
 ✓
 ✓
 ✓
 ✓
 ✓
 ✓
 ✓
 ✓
 ✓
 ✓
 ✓
 ✓
 ✓
 ✓
 ✓
 ✓
 ✓
 ✓
 ✓
 ✓
 ✓
 ✓
 ✓
 ✓
 ✓
 ✓
 ✓
 ✓
 ✓
 ✓
 ✓
 ✓
 ✓
 ✓
 ✓
 ✓
 ✓
 ✓
 ✓
 ✓
 ✓
 ✓
 ✓
 ✓
 ✓
 ✓
 ✓
 ✓
 ✓
 ✓
 ✓
  
  
  
  
  
  
  
  
  
  
  
  
  
  
  
  
  
  
  
  



Primary contact: complete Deed Onboarding

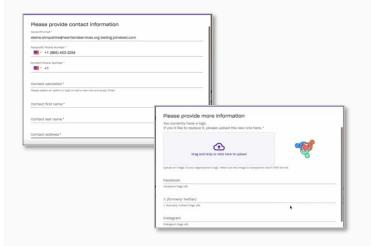
Organization Information



- If prompted, upload organization IRS documentation.
- Enter or update you organization mission statement
- Select categories that best describe your organization

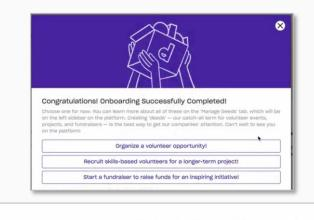
Government Entities – will provide their 4076c prior to starting the onboarding flow

Contact Information



Provide organization contact information, logo and social media handles that will show up across Spark Good

CONGRATULATIONS!!!



You are verified and your profile is complete!! You can now review your profile under settings and add/edit users.

In partnership with Walmart ::

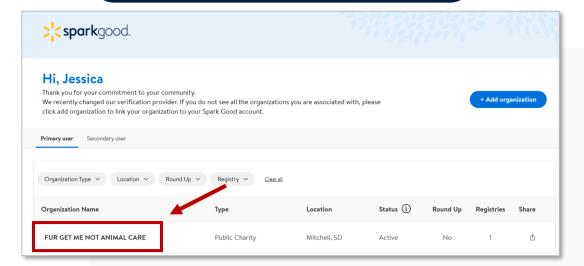
Use the Walmart logo to go back to your Spark Good Account!



Spark Good Account

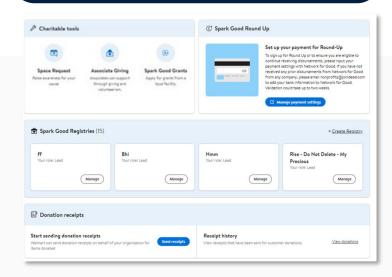
Once your organization is verified and onboarding profile is complete, the Spark Good lobby will show the organizations you are associated with as a verified user

Organization Lobby



This is your organizational lobby – it will have all of the organizations your email is assigned as a user. To access Spark Good programs, click on the name of the organization you are engaging with.

Program Dashboard



This is your program dashboard. You can access the Spark Good programs you are eligible for. You can also view users and account profile by going to settings.

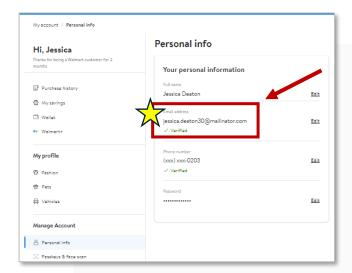


Your email is what connects your Spark Good Account and Deed Accounts

If your Spark Good lobby does not look like you anticipated:

- Accounts need to sync: wait 2-3 hours after completing onboarding for accounts to sync
- Emails are not matching: check the email you are logged into for Walmart and Deed

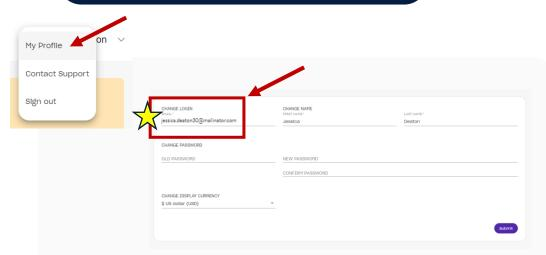
SPARK GOOD



How to check your Walmart.com email

Account > Manage Account > Personal Info

DEED



How to check your Deed email

Click on your name in the upper right hand corner > My Profile

Local Grants How - To



What is New - Spark Good Local Grants

Spark Good Local grants has a new look and feel!

Nonprofits

Easier to find local facilities in your community

Ability to track grant application status in real time

Facilities

Applications can be reviewed on iPhone or iPad

More information about your organization's profile shared to inform the review process

To participate in Spark Good Local Grants, your organization must have a Deed account which will require electronic payments be set up after your grant is recommended for approval. No more paper checks!

Log in at walmart.com/nonprofits to get started!





Spark Good Local Grants Guidelines

For a complete listing of Spark Good Grants Guidelines, Eligibility Requirements and FAQs



- To apply, organizations must have a Spark Good account on Walmart.com/nonprofits and be verified through Deed. Only authorized users of the organization's account can apply.
- Grant amounts range from a minimum of \$250 to a maximum of \$5,000.
- Open application process for local organizations directly benefiting the facility's service area and reviewed on a quarterly basis. Deadlines for submissions include:
 - Q1: March 1 April 15 (extended through July 15, 2024)
 - Q2: May 1 July 15
 - Q3: Aug. 1 Oct. 15
 - Q4: Nov. 1 Dec. 31
- Organizations may only have a combined total number of 25 submitted and/or approved applications at any given time for the calendar year, regardless of quarterly submission.
- Final decisions on applications submitted within each quarter are made prior to the next quarter's application opening.
- If approved, grant funds are distributed through electronic payment.



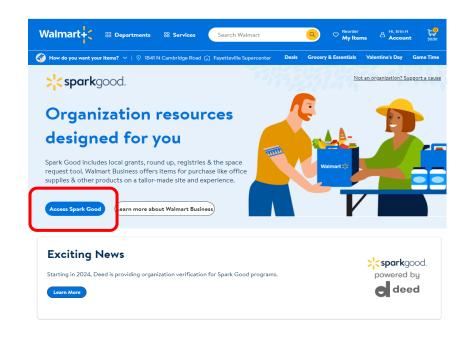
How to Access Spark Good Local Grants

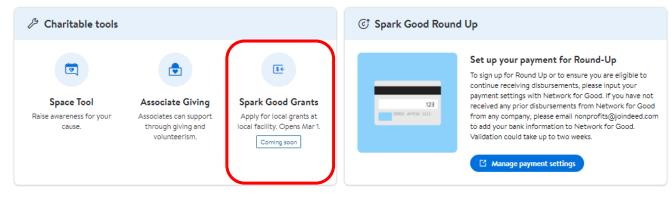


Facility Giving Programs:

Raise awareness & provide charitable donations to local organizations

- Sign-on to your Spark Good account on Walmart.com/nonprofits
- 2. Click "Access Spark Good"
- 3. Select "Spark Good Grants" under Charitable Tools







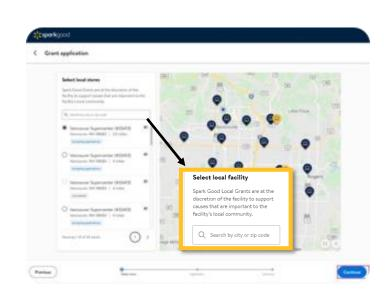
Improved Application Experience

From your Spark Good account, you will have access to your organization's dashboard and local grant application history.



Organizations can monitor status of applications in real time with a running total of grants paid.





Find facilities in your community. This program is intended to support local organizations in the same service area.

*Defaults to your Zip Code but you can search by zip code or City, State (Fayetteville, AR).



Step by Step guidance help you track the application submission progress





A Look at the Application Questions

The application guides you through the process, providing tools and resources to help you from beginning to end.



Confirm Eligibility

4 yes or no questions to ensure eligibility for this program.

Proposal Details

Request Amount

Program Title

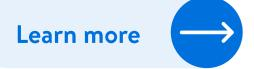
Program Description

Review & Submit

Review your grant

Agree to Terms & Conditions

Submit Application





Most Frequently Asked Questions

These are the top 4 questions asked during webinars, help desks and email inboxes

Quarterly Deadlines - Can you help clarify?

Quarterly deadlines are application cycles to ensure grants are reviewed by the end of the quarter

What does local mean when applying?

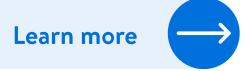
Your organization can request grants from facilities in the communities your organization serves with your programs

Is there a limit to how many times we can apply?

Each organization can have a combined total of 25 submitted and/or approved grants at one time in a calendar year

How many times can my organization receive funding?

Each organization can be funded by one facility once per fiscal year

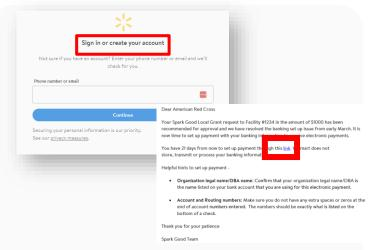




How are Local Grants paid?

Spark Good Local Grants are paid electronically. If recommended for funding, your organization will receive an email with instructions for how to submit electronic banking information.

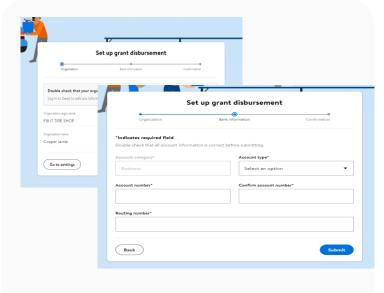
Follow Email Instructions



- Make sure you are logged into Walmart.com account
- Primary contact should click link from Payment Setup Email

Only Primary Users can enter the banking information.

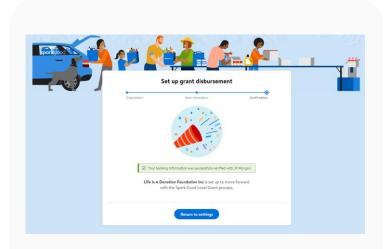
Enter Payment Information



- Validate organization details
- Enter Account & Routing Number

Be careful not to submit extra zeros or spaces.

CONGRATULATIONS!!!



Payment is set up!!

You will receive an email once payment has been processed.

This payment setup is not connected to PayPal.



Reminders/Next Steps

- Create your Walmart Spark Good Account on Walmart.com/nonprofits
- 2 Onboard with Deed
- Explore our Spark Good programs

View our Spark Good program guidelines, helpful organizational guides and promotional assets.





View these onboarding checklists under Spark Good Tools & Resources

Access helpful resources about Spark Good programs at www.walmart.org/sparkgood

Onboarding Checklist

Checklist on how to get started with Walmart Spark Good Programs This checklist is applicable for 501c3 Public Charities, NCES Schools, Government Entities and Other Nonprofits Scenario: You are an organization that is ready to engage with Walmart Spark Good giving programs for the first time! Step 1: Set up your Spark Good Portal Account Start at Walmart.com/nonprofits, Click "Access Spark Good" and select your entity type. Create your Walmart.com account. Use an email assigned by the organization instead of your personal email . Note: This same email address needs to match when you set up your Deed account in Step 3. Step 2: Connect your organization to your Walmart Spark Good Portal Account To connect your organization to your portal account from the organization list page (lobby), click "Add organization" to claim your profile and complete your verification with Deed who authenticates your organization and users. If you have multiple locations, you will be able to create chapter accounts. Read here to learn Step 3: Claim your profile and create a Deed account To complete the verification process, the Owner | Primary User will need: 501c3 Public Charity NCES School Government Entity Other Nonprofits Network for Good account . Official IRS documentation such as IRS determination letter and government letters Organizational information (mission statement, board members, contact information and website) How do I know if I've completed all the steps? Click through every Deed pop-up and provide all the information needed in each pop-up Under "Settings," check the "Payments" tab and make sure that PayPal/Network for Good is setup. Under "Companies", check that your organization is affiliated with Walmart. Review users in Deed under Settings > Users to make sure that they have appropriate access to Owner | Admin → Primary Users in Spark Good Organizers and Ambassadors → Secondary Users in Spark Good Step 4. Return to Walmart Spark Good Account Click "In Partnership with Walmart" logo at the top of the screen to return to Walmart Spark Good Portal account to start engaging with Spark Good programs. Step 5: Engage with Spark Good programs on your Spark Good Account From your Walmart.com/nonprofits portal account, click your organization name to enter your

For organizations <u>new</u> to Spark Good



For organizations **previously engaged** with Spark Good





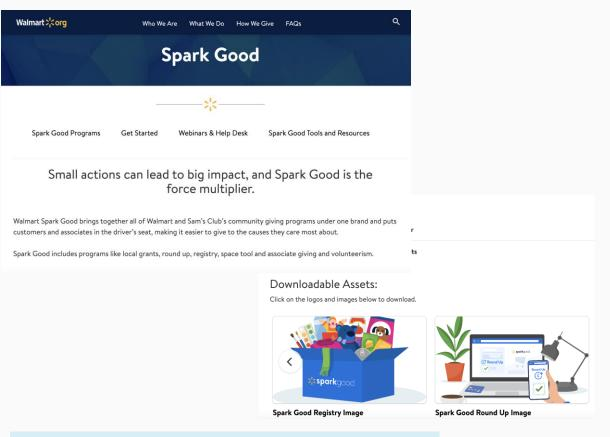
Spark Good Program Guidelines

Spark Good Customer Discovery

Organization Type Guides

- © 501c3 Program Eligibility Guide
- **NCES School Program Eligibility Guide**
- Sovernment Entity Program Eligibility Guide
- March 1988 Other Nonprofits Program Eligibility Guide

Other Resources







Need Support?

nonprofits@joindeed.com

walmart.com/nonprofits walmart.com/sparkgood

Social Tags

X: @Walmartorg

Facebook: @Walmart

LinkedIn: @Walmart

